

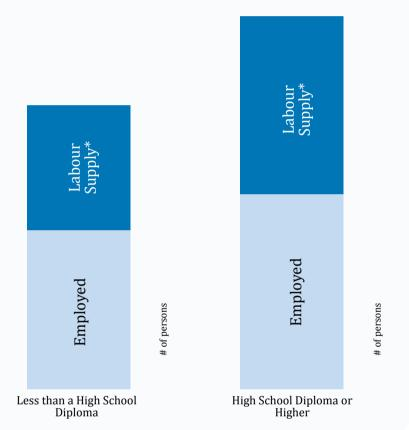
from 41% 2009 Employment Rate

Top 3 Occupations Public works & other labourers Heavy equipment operators

Employment and Education

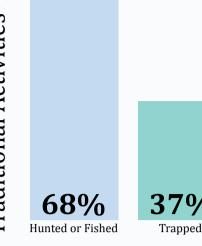
Labour Force

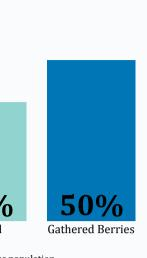
Cleaners



*Unemployed persons and persons not in the labour force who want a job

Traditional Activities





households who consumed 75% of their meat and fish through harvest

Government of

Northwest Territories

50%

Indigenous Languages

*Proportions are based on the Indigenous population

can speak an Indigenous language

50%

want to learn or improve their Indigenous language skills

Top Language: **South Slavey**

*Proportions are based on the Indigenous population

Financial Security of households had difficulty

of households were worried about having money for food

Often Worried

Sometimes Worried

*Being able to afford food, clothing, transportation, housing, etc.

making ends meet*

Housing

53% Rented 47% Owned

> **15%** have occupants who can't get their own dwelling

of Dwellings have housing problems

Suitability **15%**

of dwellings do not have enough bedrooms

Adequacy



of dwellings require major repairs



of dwellings cost more than 30% of household income

Levels of community **Satisfaction** with:

Employment Opportunities

12%

Cost of Living 8%

Sense of Belonging

54%

Overall, 420_0 of households were satisfied with their home community



